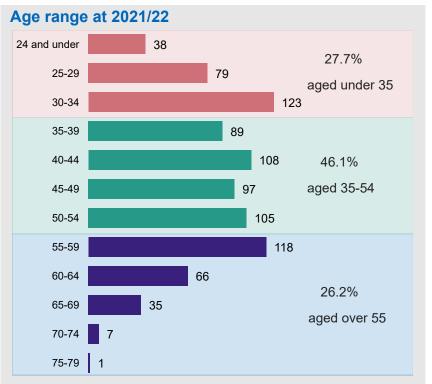
## **Aboriginal and Torres Strait Islander Health Practice now**

A snapshot as at 30 June 2022

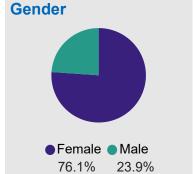
## Workforce at a glance

- 866 registered practitioners in Australia<sup>1</sup>
  - 20 practitioners on the pandemic sub-register
- 886 practitioners in total
- 0.1% of regulated health practitioner workforce
- 3.3 practitioners per 100,000 head of population

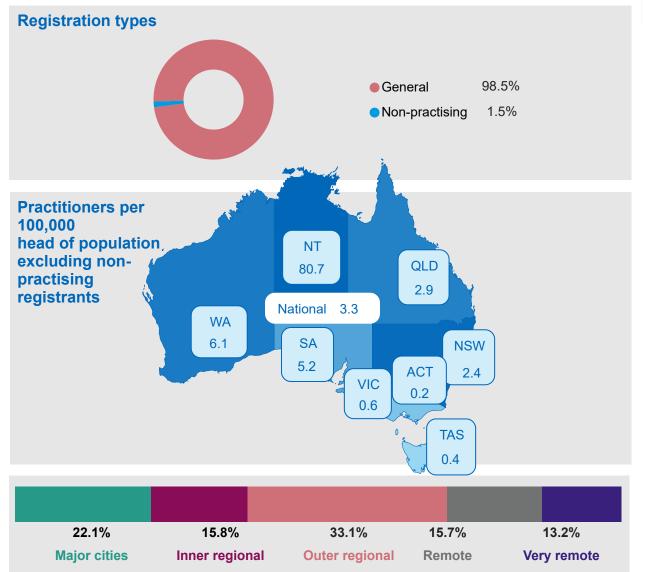




44.5 years



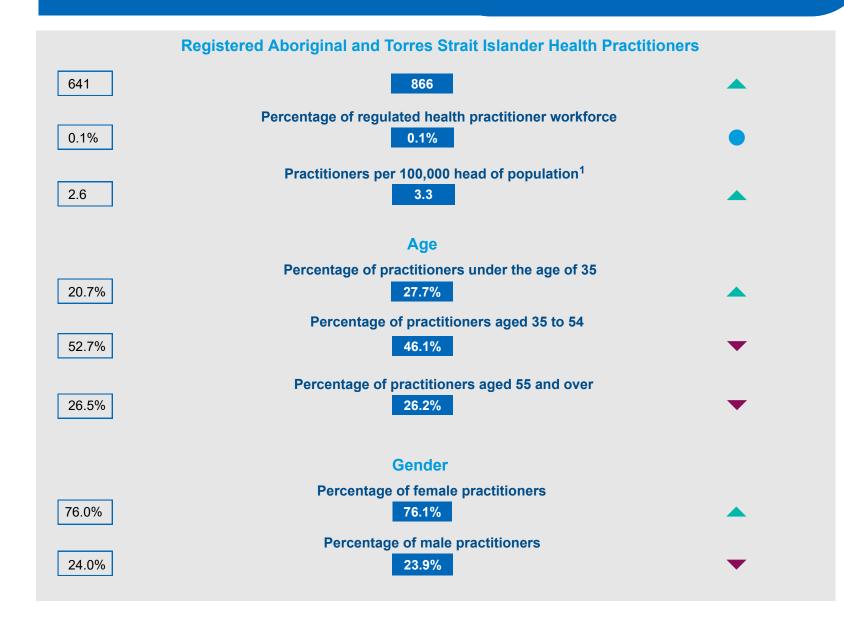


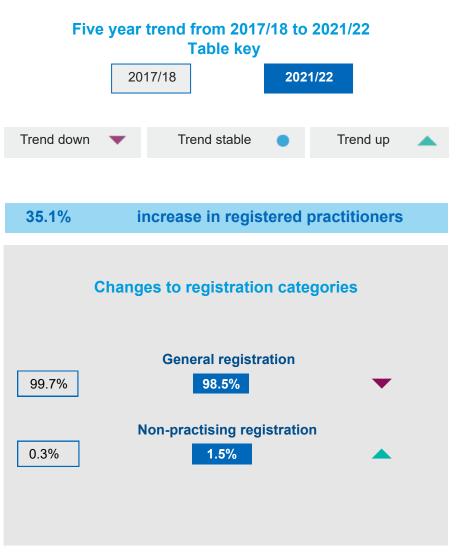


<sup>1.</sup> Excludes non-practising registrants and those on the pandemic sub-register, unless otherwise stated.

## **Aboriginal and Torres Strait Islander Health Practice now**

Five year trend from 2017/18 to 2021/22





1. Includes non-practising practitioners.

## **Aboriginal and Torres Strait Islander Health Practice now**

Five year trend from 2017/18 to 2021/22



<sup>1.</sup> Excludes practitioners who do not have an Australian Principal Place of Practice (PPP) recorded on the register - usually because they are residing overseas or have not provided a valid PPP.